# QIPCO British Champions Day Race 2: Qipco British Champions Sprint Stakes (Group 1) (British Champions Series) - 6F 21 October 2023 - 13:52



### Track Rating: Soft, Weather: Overcast, Rail Position: True

Dista Field						5fur 0:14.97 (0:14.97)	4fur 0:27.02 (0:12.05)	3fur 0:39.04 (0:12.02)	2fur 0:50.88 (0:11.84)	1fur 1:03.78 (0:12.90)	Finish 1:17.16 (0:13.38)		Last 3fur 0:38.12	
Rank	Nr.	Horse	Barrier	Top Speed [mi/h]	Fastest Section							Official Finish Time		Distance Travelled [m]
1	1	ART POWER	1	38.2	0:12.01	0:14.97 [1]	0:27.02 [1]	0:39.05 [2]	0:51.06 [2]	1:03.94 [3]	1:17.28	1:16.92	0:38.23	1207
		D Allan		2fur	2fur	(0:14.97)	(0:12.05)	(0:12.03)	(0:12.01)	(0:12.88)	(0:13.34)	_		
2	2	KINROSS	8	38.9	0:11.84	0:15.73 [9]	0:27.69 [9]	0:39.54 [9]	0:51.38 [8]	1:03.88 [2]	1:17.16	1:16.96	0:37.62	1205
		L Dettori		2fur	2fur	(0:15.73)	(0:11.96)	(0:11.85)	(0:11.84)	(0:12.50)	(0:13.28)			
3	6	SPYCATCHER	9	38.9	0:11.83	0:15.66 [7]	0:27.68 [8]	0:39.51 [8]	0:51.44 [9]	1:04.10 [6]	1:17.53	1:17.34	0:38.02	1207
		C Lee		2fur	3fur	(0:15.66)	(0:12.02)	(0:11.83)	(0:11.93)	(0:12.66)	(0:13.43)			
4	15	SWINGALONG	3	38.9	0:11.83	0:15.17 [2]	0:27.21 [2]	0:39.04 [1]	0:50.88 [1]	1:03.78 [1]	1:17.60	1:17.38	0:38.56	1207
		S H James		2fur	3fur	(0:15.17)	(0:12.04)	(0:11.83)	(0:11.84)	(0:12.90)	(0:13.82)			
5	4	RUN TO FREEDOM	5	38.6	0:11.90	0:15.43 [5]	0:27.42 [5]	0:39.34 [4]	0:51.24 [4]	1:04.04 [5]	1:18.45	1:18.20	0:39.11	1207
		T E Whelan		2fur	2fur	(0:15.43)	(0:11.99)	(0:11.92)	(0:11.90)	(0:12.80)	(0:14.41)			
6	8	MAKAROVA	12	39.4	0:11.75	0:15.95 [12]	0:27.96 [13]	0:39.75 [13]	0:51.50 [10]	1:04.35 [9]	1:18.49	1:18.23	0:38.74	1208
		P Mulrennan		2fur	2fur	(0:15.95)	(0:12.01)	(0:11.79)	(0:11.75)	(0:12.85)	(0:14.14)			
7	11	VADREAM	2	38.7	0:11.81	0:15.38 [4]	0:27.34 [3]	0:39.26 [3]	0:51.07 [3]	1:04.00 [4]	1:18.79	1:18.60	0:39.53	1206
		K Shoemark		2fur	2fur	(0:15.38)	(0:11.96)	(0:11.92)	(0:11.81)	(0:12.93)	(0:14.79)			
8	7	MILL STREAM	14	39.4	0:11.71	0:16.20 [14]	0:28.05 [14]	0:39.88 [14]	0:51.59 [13]	1:04.38 [10]	1:18.87	1:18.64	0:38.99	1207
		W Buick		2fur	2fur	(0:16.20)	(0:11.85)	(0:11.83)	(0:11.71)	(0:12.79)	(0:14.49)			
9	9	SANDRINE	15	39.5	0:11.75	0:16.50 [15]	0:28.31 [15]	0:40.10 [15]	0:51.85 [15]	1:04.54 [11]	1:19.30	1:18.96	0:39.20	1207
		Oisin Murphy		2fur	2fur	(0:16.50)	(0:11.81)	(0:11.79)	(0:11.75)	(0:12.69)	(0:14.76)			
10	10	SENSE OF DUTY	10	38.7	0:11.80	0:15.55 [6]	0:27.57 [6]	0:39.45 [6]	0:51.25 [6]	1:04.25 [7]	1:19.13	1:18.99	0:39.68	1206
		Tom Marquand		2fur	2fur	(0:15.55)	(0:12.02)	(0:11.88)	(0:11.80)	(0:13.00)	(0:14.88)			

Report Created: Sat 21 October 2023 14:00 GMT+1 (Note: Timing is based on position data)

- [] Ranking at each section and finish
- -:--- No data available at this section

NA No data available

SCN Saddle cloth number

**DNF** Did not finish

**DNT** Did not track

data processed by



Page 1/17

# QIPCO British Champions Day Race 2: Qipco British Champions Sprint Stakes (Group 1) (British Champions Series) - 6F 21 October 2023 - 13:52



### Track Rating: Soft, Weather: Overcast, Rail Position: True

Distan Field T						5fur 0:14.97 (0:14.97)	4fur 0:27.02 (0:12.05)	3fur 0:39.04 (0:12.02)	2fur 0:50.88 (0:11.84)	1fur 1:03.78 (0:12.90)	Finish 1:17.16 (0:13.38)		Last 3fur 0:38.12	
Rank	Nr.	Horse	Barrier	Top Speed [mi/h]	Fastest Section							Official Finish Time		Distance Travelled [m]
11	12	BELIEVING	4	39.2	0:11.73	0:15.70 [8]	0:27.59 [7]	0:39.51 [7]	0:51.24 [5]	1:04.30 [8]	1:19.42	1:19.17	0:39.91	1206
		D Tudhope		2fur	2fur	(0:15.70)	(0:11.89)	(0:11.92)	(0:11.73)	(0:13.06)	(0:15.12)			
12	13	MAGICAL SUNSET	7	38.8	0:11.95	0:15.35 [3]	0:27.40 [4]	0:39.35 [5]	0:51.35 [7]	1:04.63 [13]	1:19.57	1:19.38	0:40.22	1206
		Rossa Ryan		2fur	3fur	(0:15.35)	(0:12.05)	(0:11.95)	(0:12.00)	(0:13.28)	(0:14.94)			
13	14	OCEAN QUEST	13	39.4	0:11.78	0:15.97 [13]	0:27.91 [12]	0:39.69 [11]	0:51.52 [11]	1:04.67 [14]	1:19.67	1:19.48	0:39.98	1206
		S Foley		2fur	3fur	(0:15.97)	(0:11.94)	(0:11.78)	(0:11.83)	(0:13.15)	(0:15.00)			
14	3	ROHAAN	6	38.9	0:11.88	0:15.82 [10]	0:27.80 [10]	0:39.68 [10]	0:51.57 [12]	1:04.54 [11]	1:20.07	1:19.80	0:40.39	1207
		R L Moore		2fur	3fur	(0:15.82)	(0:11.98)	(0:11.88)	(0:11.89)	(0:12.97)	(0:15.53)			
15	5	SAINT LAWRENCE	11	39.1	0:11.82	0:15.92 [11]	0:27.88 [11]	0:39.70 [12]	0:51.67 [14]	1:05.02 [15]	1:20.42	1:20.21	0:40.72	1207
		Hollie Doyle		2fur	3fur	(0:15.92)	(0:11.96)	(0:11.82)	(0:11.97)	(0:13.35)	(0:15.40)			

Report Created: Sat 21 October 2023 14:00 GMT+1 (Note: Timing is based on position data)

[] Ranking at each section and finish

-:--- No data available at this section

NA No data available

SCN Saddle cloth number

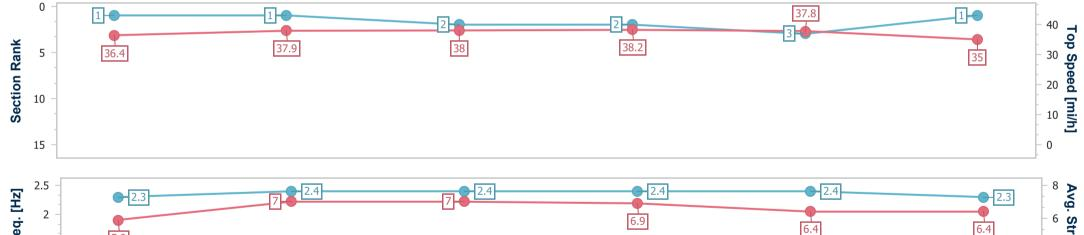
**DNF** Did not finish

**DNT** Did not track



Page 2/17

	Horse Name		Art Power								
	Final Rank		1					QIPCO Br	itish Champi	ions Day	
	Fastest Section Ti	me (Section)	0:12.01 (21	fur)			Race 2: Q		Champions Sp hampions Ser	rint Stakes (Group 1)	🖾 ASCOT
	Top Speed [mi/h]	Section)	38.2 (2fur)					•	ctober 2023 - 13		
	Race State		Finished				Track Ra	ting: Soft, We	ather: Overcas	t, Rail Position: True	
								-			
Distance To Go	5fur	4fur	3fur	2fur	1fur	Finish					
Section Times	0:14.97 [1] (0:14.97)	0:27.02 [1] (0:12.05)	0:39.05 [2] (0:12.03)	0:51.06 [2] (0:12.01)	1:03.94 [3] (0:12.88)	1:17.28 (0:13.34)					
Average Speed [mi	i/h] 30.2	37.5	37.4	37.4	35.0	33.4					
Top Speed [mi/h]	] 36.4	37.9	38.0	38.2	37.8	35.0					
Avg. Dist. to Rail [	m] 3.8	6.6	7.0	7.6	8.8	9.9					
Avg. Stride Freq. [I	Hz] 2.3	2.4	2.4	2.4	2.4	2.3					
Avg. Stride Length	[m] 5.9	7.0	7.0	6.9	6.4	6.4					



# 2.5 2.4 2.4 2.4 2.3 6.9 6.4</t

### Report Created: Sat 21 October 2023 14:00 GMT+1

[] Ranking at each section and finish

-:--- No data available at this section

**NA** No data available





Page 3/17

Horse Name	Kinross	
Final Rank	2	QIPCO British Champions Day
Fastest Section Time (Section)	0:11.84 (2fur)	Race 2: Qipco British Champions Sprint Stakes (Group 1) (British Champions Series) - 6F
Top Speed [mi/h] (Section)	38.9 (2fur)	21 October 2023 - 13:52
Race State	Finished	Track Rating: Soft, Weather: Overcast, Rail Position: True

Distance To Go	5fur	4fur	3fur	2fur	1fur	Finish				
Section Times	0:15.73 [9] (0:15.73)	0:27.69 [9] (0:11.96)	0:39.54 [9] (0:11.85)	0:51.38 [8] (0:11.84)	1:03.88 [2] (0:12.50)	1:17.16 (0:13.28)				
Average Speed [mi/h]	28.7	37.6	38.0	38.0	35.9	33.6				
Top Speed [mi/h]	35.3	38.2	38.5	38.9	38.3	36.4				
Avg. Dist. to Rail [m]	10.0	12.0	11.9	11.9	11.1	10.0				
Avg. Stride Freq. [Hz]	2.2	2.5	2.5	2.5	2.6	2.5				
Avg. Stride Length [m]	5.9	6.7	6.7	6.7	6.2	6.0				



[] Ranking at each section and finish

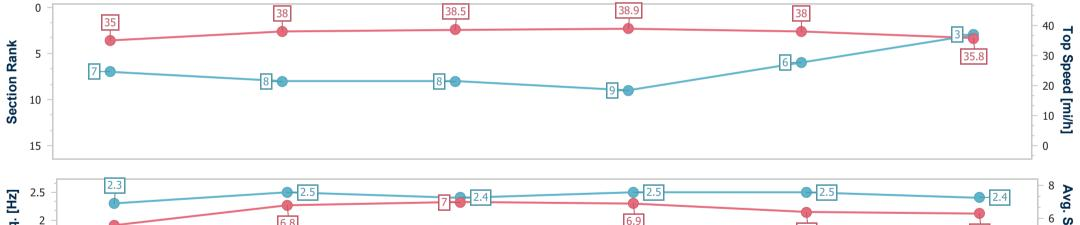
-:--- No data available at this section

**NA** No data available

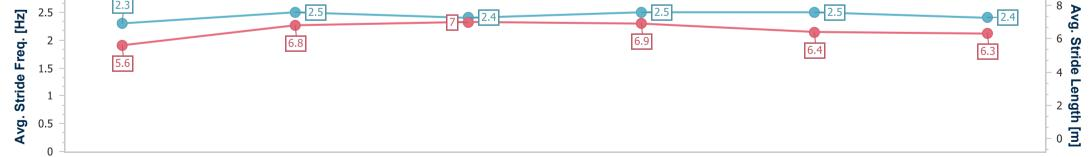


Page 4/17

	Horse Name		Spycatche	er							
	Final Rank		3					QIPCO Br	itish Champ	ions Day	
	Fastest Section Tin	ne (Section)	0:11.83 (3f	ur)			Race 2: 0		Champions Sp hampions Sei	orint Stakes (Group 1	) 🎄 ASCOT
-	Top Speed [mi/h] (S	Section)	38.9 (2fur)					•	ctober 2023 - 1		
	Race State		Finished				Track R			t, Rail Position: True	
										.,	
Distance To Go	5fur	4fur	3fur	2fur	1fur	Finish					
Section Times	0:15.66 [7] (0:15.66)	0:27.68 [8] (0:12.02)	0:39.51 [8] (0:11.83)	0:51.44 [9] (0:11.93)	1:04.10 [6] (0:12.66)	1:17.53 (0:13.43)					
Average Speed [mi	/h] 28.8	37.6	38.0	37.8	35.5	33.3					
Top Speed [mi/h]	35.0	38.0	38.5	38.9	38.0	35.8					
Avg. Dist. to Rail [I	m] 10.6	12.8	13.5	14.1	12.2	9.3					
Avg. Stride Freq. [I	lz] 2.3	2.5	2.4	2.5	2.5	2.4					



6.3



### Report Created: Sat 21 October 2023 14:00 GMT+1

Ranking at each section and finish 11

No data available at this section ------

No data available NA

Avg. Stride Length [m]

6.8

7.0

6.9

6.4

5.6

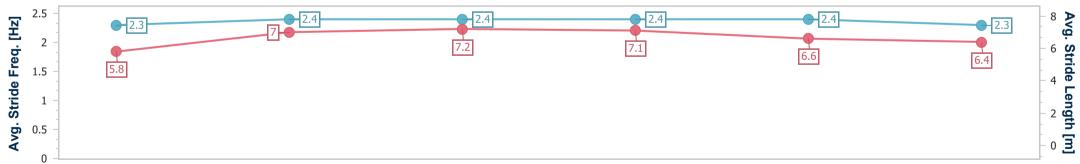




Page 5/17

н	lorse Name		Swingalon	g									
F	inal Rank		4	•					QIPCO Br	itish Champi	ons Day		
F	astest Section Tin	ne (Section)	0:11.83 (3f	ur)				Race 2: 0		Champions Sp hampions Ser	rint Stakes (Group <sup>,</sup>		ASCOT
т	op Speed [mi/h] (S	Section)	38.9 (2fur)						•	ctober 2023 - 13			
R	ace State		Finished					Track R	ating: Soft, We	ather: Overcas	t, Rail Position: True		
Distance To Go	Efre	4fur	26	2fur	46	Einich							
Distance To Go	5fur	4tur	3fur	2tur	1fur	Finish							
Section Times	0:15.17 [2] (0:15.17)	0:27.21 [2] (0:12.04)	0:39.04 [1] (0:11.83)	0:50.88 [1] (0:11.84)	1:03.78 [1] (0:12.90)	1:17.60 (0:13.82)							
Average Speed [mi/	h] 29.9	37.3	38.2	38.0	34.9	32.3							
Top Speed [mi/h]	35.8	38.0	38.5	38.9	38.4	35.0							
Avg. Dist. to Rail [m	n] 8.5	12.9	14.0	17.4	18.2	13.4							
Avg. Stride Freq. [H	z] 2.3	2.4	2.4	2.4	2.4	2.3							
Avg. Stride Length [	m] 5.8	7.0	7.2	7.1	6.6	6.4							
0 -					_								
2		2			1				1			35	- 40 _
5 - 35.8	3	38	8		38.5		38.9			38.4	4	<b>;•</b>	<sup>- 30</sup> Sp





[] Ranking at each section and finish

-:--- No data available at this section

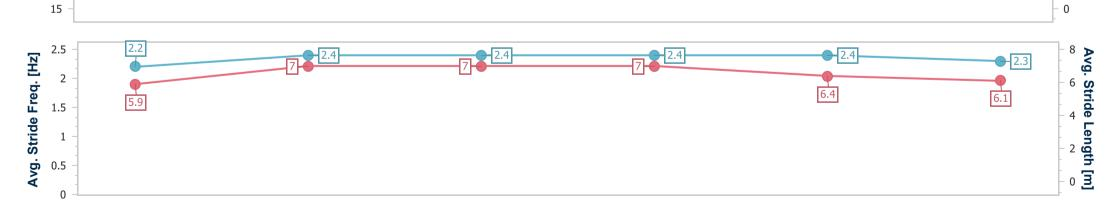
**NA** No data available





Page 6/17

	Horse Name Final Rank Fastest Section Time (Section) Top Speed [mi/h] (Section) Race State Distance To Go 5fur 4fur			eedom fur)				Race 2: Qipco B (Br	CO British Champ ritish Champions Sp itish Champions Ser 21 October 2023 - 1 oft, Weather: Overcas	orint Stakes (Group 1) ries) - 6F 3:52	الله ASCOT
Distance To Go	o 5fur	4fur	3fur	2fur	1fur	Finish					
Section Times	0:15.43 [5] (0:15.43)	0:27.42 [5] (0:11.99)	0:39.34 [4] (0:11.92)	0:51.24 [4] (0:11.90)	1:04.04 [5] (0:12.80)	1:18.45 (0:14.41)					
Average Speed [m	ii/h] 29.4	37.6	37.7	37.8	35.1	31.0					
Top Speed [mi/h	n] 35.8	37.9	38.2	38.6	38.2	35.2					
Avg. Dist. to Rail [	[m] 8.1	10.7	11.4	12.3	13.2	10.3					
Avg. Stride Freq. [	[Hz] 2.2	2.4	2.4	2.4	2.4	2.3					
Avg. Stride Length	[m] 5.9	7.0	7.0	7.0	6.4	6.1					
0 - 35 - 5 - 5 - 5 - 0 - 5 - 5	5.8	5	9		38.2		38.6		38.2	5	



[] Ranking at each section and finish

-:--.- No data available at this section

NA No data available



Horse Name	Makarova	
Final Rank	6	QIPCO British Cha
Fastest Section Time (Section)	0:11.75 (2fur)	Race 2: Qipco British Champion (British Champions
Top Speed [mi/h] (Section)	39.4 (2fur)	21 October 2023
Race State	Finished	Track Rating: Soft, Weather: Ove

### Champions Day

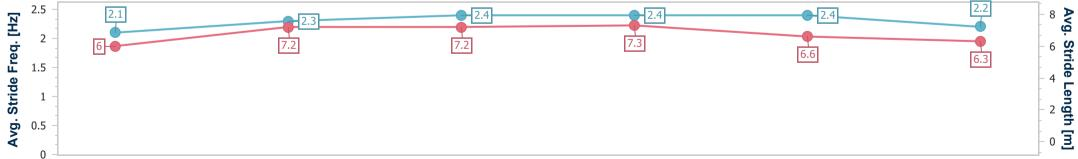
npions Sprint Stakes (Group 1) pions Series) - 6F



r: Overcast, Rail Position: True

Distance To Go	5fur	4fur	3fur	2fur	1fur	Finish			
Section Times	0:15.95 [12] (0:15.95)	0:27.96 [13] (0:12.01)	0:39.75 [13] (0:11.79)	0:51.50 [10] (0:11.75)	1:04.35 [9] (0:12.85)	1:18.49 (0:14.14)			
Average Speed [mi/h]	28.4	37.5	38.1	38.5	35.1	31.6			
Top Speed [mi/h]	34.5	37.9	38.7	39.4	38.5	35.1			
Avg. Dist. to Rail [m]	13.6	13.2	14.5	15.5	16.9	14.7			
Avg. Stride Freq. [Hz]	2.1	2.3	2.4	2.4	2.4	2.2			
Avg. Stride Length [m]	6.0	7.2	7.2	7.3	6.6	6.3			





### Report Created: Sat 21 October 2023 14:00 GMT+1

Ranking at each section and finish 11

No data available at this section -0----

No data available NA



Page 8/17

Horse Name	Vadream	
Final Rank	7	QIPCO British Champions Day
Fastest Section Time (Section)	0:11.81 (2fur)	Race 2: Qipco British Champions Sprint Stakes (Group 1) (British Champions Series) - 6F
Top Speed [mi/h] (Section)	38.7 (2fur)	21 October 2023 - 13:52
Race State	Finished	Track Rating: Soft, Weather: Overcast, Rail Position: True

Distance To Go	5fur	4fur	3fur	2fur	1fur	Finish				
Section Times	0:15.38 [4] (0:15.38)	0:27.34 [3] (0:11.96)	0:39.26 [3] (0:11.92)	0:51.07 [3] (0:11.81)	1:04.00 [4] (0:12.93)	1:18.79 (0:14.79)				
Average Speed [mi/h]	29.4	37.6	37.8	38.1	34.8	30.2				
Top Speed [mi/h]	35.6	38.2	38.2	38.7	38.5	34.7				
Avg. Dist. to Rail [m]	7.0	10.3	11.4	12.3	12.6	9.8				
Avg. Stride Freq. [Hz]	2.2	2.4	2.4	2.4	2.4	2.2				
Avg. Stride Length [m]	5.9	7.0	7.1	7.0	6.6	6.2				



[] Ranking at each section and finish

-:--.- No data available at this section

NA No data available



Page 9/17

Horse Name	Mill Stream	
Final Rank	8	QIPCO British Champions Day
Fastest Section Time (Section)	0:11.71 (2fur)	Race 2: Qipco British Champions Sprint Stakes (Grou (British Champions Series) - 6F
Top Speed [mi/h] (Section)	39.4 (2fur)	21 October 2023 - 13:52
Race State	Finished	Track Rating: Soft, Weather: Overcast, Rail Position: Tr

8.0

2.4

6.5

### 5fur 4fur 3fur 2fur 1fur Finish 0:39.88 [14] 0:51.59 [13] 0:16.20 [14] 0:28.05 [14] 1:04.38 [10] 1:18.87 (0:16.20) (0:11.85) (0:11.83) (0:11.71) (0:12.79) (0:14.49) 27.9 38.1 38.1 38.4 35.3 30.7 34.3 38.5 38.7 39.4 38.6 35.3



7.0

2.3

6.1



### Report Created: Sat 21 October 2023 14:00 GMT+1

[] Ranking at each section and finish

-:--- No data available at this section

NA No data available

**Distance To Go** 

Section Times

Average Speed [mi/h]

Top Speed [mi/h]

Avg. Dist. to Rail [m]

Avg. Stride Freq. [Hz]

Avg. Stride Length [m]

13.9

2.3

5.5

11.5

2.4

7.1

10.3

2.4

7.2

9.7

2.5

6.9

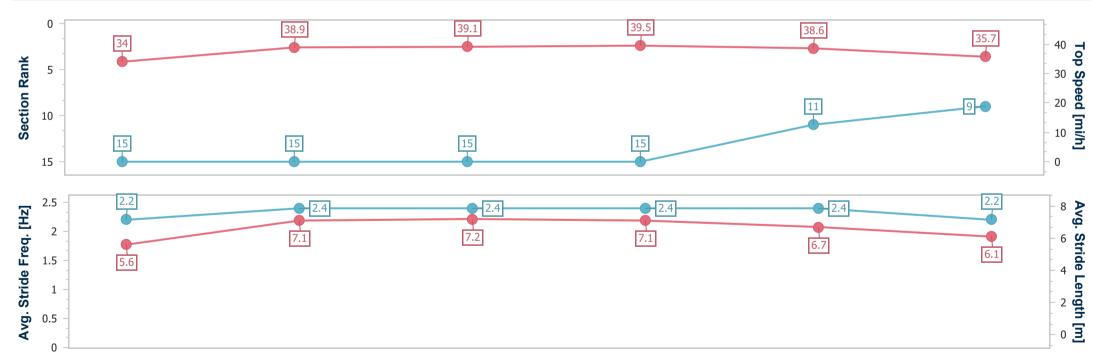


Page 10/17

👜 ASCOT

Horse Name	Sandrine	
Final Rank	9	QIPCO British Champions Day
Fastest Section Time (Section)	0:11.75 (2fur)	Race 2: Qipco British Champions Sprint Stakes (Gro (British Champions Series) - 6F
Top Speed [mi/h] (Section)	39.5 (2fur)	21 October 2023 - 13:52
Race State	Finished	Track Rating: Soft, Weather: Overcast, Rail Position: T

Distance To Go	5fur	4fur	3fur	2fur	1fur	Finish				
Section Times	0:16.50 [15] (0:16.50)	0:28.31 [15] (0:11.81)	0:40.10 [15] (0:11.79)	0:51.85 [15] (0:11.75)	1:04.54 [11] (0:12.69)	1:19.30 (0:14.76)				
Average Speed [mi/h]	27.4	38.1	38.2	38.3	35.5	30.2				
Top Speed [mi/h]	34.0	38.9	39.1	39.5	38.6	35.7				
Avg. Dist. to Rail [m]	14.9	13.2	13.3	14.6	12.5	9.8				
Avg. Stride Freq. [Hz]	2.2	2.4	2.4	2.4	2.4	2.2				
Avg. Stride Length [m]	5.6	7.1	7.2	7.1	6.7	6.1				



[] Ranking at each section and finish

-:--- No data available at this section

**NA** No data available



Page 11/17

💩 ASCOT

	Fin Fas Top	rse Name al Rank stest Section Tin o Speed [mi/h] (S ce State		Sense Of I 10 0:11.80 (21 38.7 (2fur) Finished	iur)					pco British Cl (British Ch 21 Oct	ampions Ser ober 2023 - 13	rint Stakes (Grou ies) - 6F		👜 ASCOT
Dista	nce To Go	5fur	4fur	3fur	2fur	1fur	Finish							
Sect	ion Times	0:15.55 [6] (0:15.55)	0:27.57 [6] (0:12.02)	0:39.45 [6] (0:11.88)	0:51.25 [6] (0:11.80)	1:04.25 [7] (0:13.00)	1:19.13 (0:14.88)							
Average	Speed [mi/h]	29.1	37.5	37.8	38.1	34.6	30.0							
Top S	peed [mi/h]	35.8	37.9	38.4	38.7	38.5	34.6							
Avg. Dis	st. to Rail [m]	11.7	12.9	13.7	15.0	15.4	13.3							
Avg. Str	ide Freq. [Hz]	2.2	2.3	2.3	2.4	2.3	2.1							
Avg. Stri	de Length [m]	6.0	7.4	7.3	7.2	6.6	6.2							
0 - 0 - 5 - 0 - 10 - 15 - 15	35.8		6	.9		38.4		6		7	8.5		34.6	- 40 <b>Top Speed</b> - 30 <b>Speed</b> - 20 <b>[mi/h]</b> - 0
<b>Avg. Stride Freq. [Hz]</b>	6		7	2.3		7.3		7.2	4		6.6		6.2	- 6 <b>St</b>

[] Ranking at each section and finish

-:--- No data available at this section

NA No data available





Page 12/17

	Believing	
Final Rank	11	QIPCO British Champions Day
Fastest Section Time (Section)	0:11.73 (2fur)	Race 2: Qipco British Champions Sprint Stakes (Group 1) (British Champions Series) - 6F
Top Speed [mi/h] (Section)	39.2 (2fur)	21 October 2023 - 13:52
Race State	Finished	Track Rating: Soft, Weather: Overcast, Rail Position: True

Distance To Go	5fur	4fur	3fur	2fur	1fur	Finish			
Section Times	0:15.70 [8] (0:15.70)	0:27.59 [7] (0:11.89)	0:39.51 [7] (0:11.92)	0:51.24 [5] (0:11.73)	1:04.30 [8] (0:13.06)	1:19.42 (0:15.12)			
Average Speed [mi/h]	28.8	37.8	37.7	38.4	34.5	29.5			
Top Speed [mi/h]	35.5	38.3	38.4	39.2	38.6	34.5			
Avg. Dist. to Rail [m]	7.3	10.2	10.7	11.1	9.8	7.7			
Avg. Stride Freq. [Hz]	2.2	2.4	2.4	2.4	2.4	2.2			
Avg. Stride Length [m]	5.8	7.1	7.2	7.1	6.4	6.0			



[] Ranking at each section and finish

-:--- No data available at this section

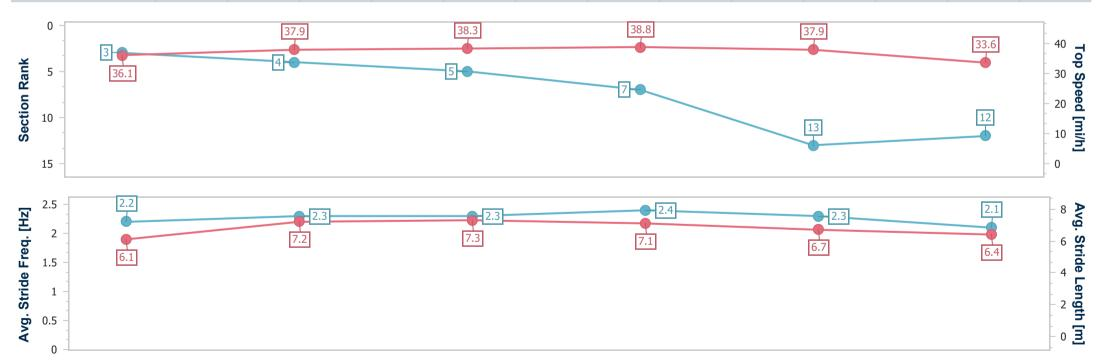
**NA** No data available



Page 13/17

Horse Name	Magical Sunset	
Final Rank	12	QIPCO British Champions Day
Fastest Section Time (Section)	0:11.95 (3fur)	Race 2: Qipco British Champions Sprint Stakes (Group 1) (British Champions Series) - 6F
op Speed [mi/h] (Section)	38.8 (2fur)	21 October 2023 - 13:52
Race State	Finished	Track Rating: Soft, Weather: Overcast, Rail Position: True

Distance To Go	5fur	4fur	3fur	2fur	1fur	Finish				
Section Times	0:15.35 [3] (0:15.35)	0:27.40 [4] (0:12.05)	0:39.35 [5] (0:11.95)	0:51.35 [7] (0:12.00)	1:04.63 [13] (0:13.28)	1:19.57 (0:14.94)				
Average Speed [mi/h]	29.4	37.2	37.9	37.5	33.9	29.9				
Top Speed [mi/h]	36.1	37.9	38.3	38.8	37.9	33.6				
Avg. Dist. to Rail [m]	9.8	12.2	12.3	13.8	15.5	13.8				
Avg. Stride Freq. [Hz]	2.2	2.3	2.3	2.4	2.3	2.1				
Avg. Stride Length [m]	6.1	7.2	7.3	7.1	6.7	6.4				



[] Ranking at each section and finish

-:--.- No data available at this section

NA No data available



Page 14/17

Fin Fas Toj	rse Name al Rank stest Section Tim o Speed [mi/h] (S ce State	. ,	Ocean Que 13 0:11.78 (3fr 39.4 (2fur) Finished	ur)			QIPCO British Champions Day Race 2: Qipco British Champions Sprint Stakes (Group 1) (British Champions Series) - 6F 21 October 2023 - 13:52 Track Rating: Soft, Weather: Overcast, Rail Position: True	ه ASCOT
Distance To Go	5fur	4fur	3fur	2fur	1fur	Finish		
Section Times	0:15.97 [13] (0:15.97)	0:27.91 [12] (0:11.94)	0:39.69 [11] (0:11.78)	0:51.52 [11] (0:11.83)	1:04.67 [14] (0:13.15)	1:19.67 (0:15.00)	1	

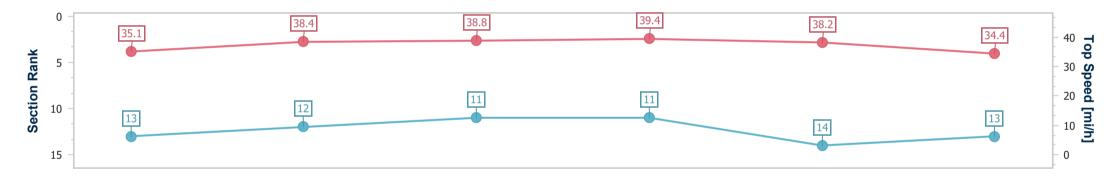
29.7

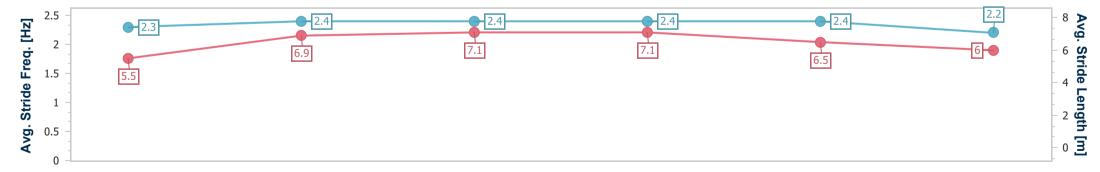
34.4

9.6

2.2

6.0





### Report Created: Sat 21 October 2023 14:00 GMT+1

[] Ranking at each section and finish

-:--- No data available at this section

**NA** No data available

Average Speed [mi/h]

Top Speed [mi/h]

Avg. Dist. to Rail [m]

Avg. Stride Freq. [Hz]

Avg. Stride Length [m]

28.4

35.1

13.0

2.3

5.5

37.5

38.4

12.4

2.4

6.9

38.3

38.8

13.0

2.4

7.1

38.1

39.4

13.4

2.4

7.1

34.2

38.2

10.9

2.4

6.5



Page 15/17

Fina Fast Top	e Name Rank est Section Tim Speed [mi/h] (S State	、 ,	Rohaan 14 0:11.88 (3f 38.9 (2fur) Finished	ur)				Qipco British ( (British C 21 Oc	hampions Ser ctober 2023 - 13	rint Stakes (Gro ies) - 6F	• /	ASCOT
Distance To Go	5fur	4fur	3fur	2fur	1fur	Finish						
Section Times	0:15.82 [10] (0:15.82)	0:27.80 [10] (0:11.98)	0:39.68 [10] (0:11.88)	0:51.57 [12] (0:11.89)	1:04.54 [11] (0:12.97)	1:20.07 (0:15.53)						

28.7

34.7

7.5

2.1

6.0

34.7

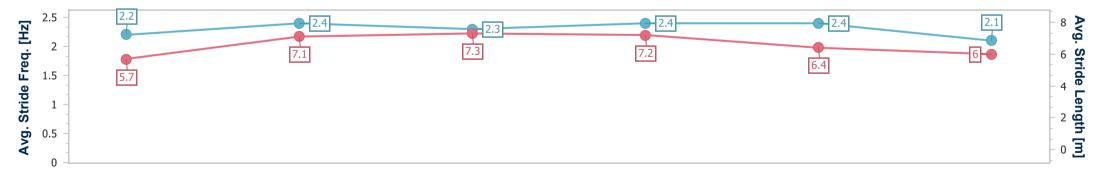
38.1

8.6

2.4

6.4





### Report Created: Sat 21 October 2023 14:00 GMT+1

28.6

35.0

8.2

2.2

5.7

Average Speed [mi/h]

Top Speed [mi/h]

Avg. Dist. to Rail [m]

Avg. Stride Freq. [Hz]

Avg. Stride Length [m]

37.9

38.4

10.3

2.3

7.3

37.9

38.9

10.6

2.4

7.2

37.5

38.3

10.0

2.4

7.1

11 Ranking at each section and finish

No data available at this section (-1) =

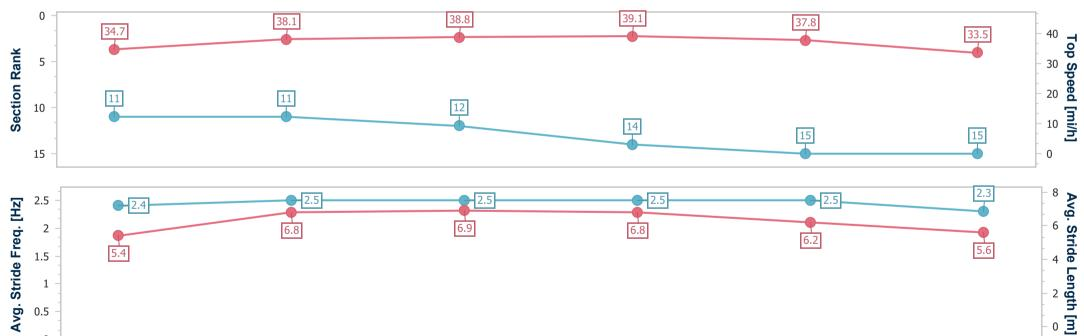
No data available NA



Page 16/17

Final	e Name Rank		Saint Lawr 15				Race 2: (	-	itish Champi	ions Day print Stakes (Grou	n 1)	*	
Тор \$	est Section Time Speed [mi/h] (Sec State	、 ,	0:11.82 (3f 39.1 (2fur) Finished	ur)				(British C 21 Oc	hampions Ser	ries) - 6F 3:52	• •	ASCOT	
Distance To Go	5fur	4fur	3fur	2fur	1fur	Finish	Irack R	ating: Soπ, we	ather: Overcas	at, Rail Position: Tru	ue		

Section Times	0:15.92 [11] (0:15.92)	0:27.88 [11] (0:11.96)	0:39.70 [12] (0:11.82)	0:51.67 [14] (0:11.97)	1:05.02 [15] (0:13.35)	1:20.42 (0:15.40)				
Average Speed [mi/h]	28.4	37.8	38.0	37.6	33.7	29.0				
Top Speed [mi/h]	34.7	38.1	38.8	39.1	37.8	33.5				
Avg. Dist. to Rail [m]	11.8	11.6	12.1	12.0	10.0	9.4				
Avg. Stride Freq. [Hz]	2.4	2.5	2.5	2.5	2.5	2.3				
Avg. Stride Length [m]	5.4	6.8	6.9	6.8	6.2	5.6				



Avg. Stride Freq. [Hz] 1.5 1 0.5 0

## Report Created: Sat 21 October 2023 14:00 GMT+1

Ranking at each section and finish 11

No data available at this section ------

No data available NA



Page 17/17